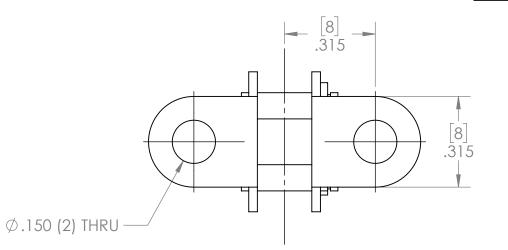
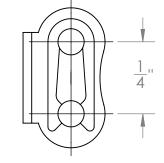
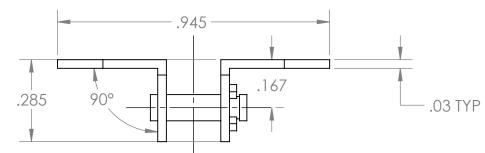
	REVISION HISTORY							
REV.	DESCRIPTION	DATE	DRAWN BY					
1	ORIGINAL PRINT	10/14/2019	N. MASSOUDA					

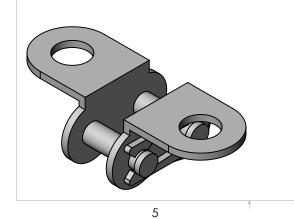






4

*** SEE CAD FOR ADDITIONAL TOOLPATH INFO***



UNLESS OTHERWISE SPE	COMMENTS:				M	<u>Andy</u>	lark	7			
DIMENSIONS ARE IN I	DUAL DIMENSIONS ARE IN MILLIMETERS.						<u>Anayn</u>		R		
TOLERANCES: ±1/16 FRACTIONAL ±1/16 ANGULAR: MACH ±1° ANGULAR: BEND ±5° ONE PLACE DECIMAL ±0.1 TWO PLACE DECIMAL ±0.01 THREE PLACE DECIMAL ±0.005 FOUR PLACE DECIMAL ±0.0005		BREAK ALL SHARP EDGES			#25 CHAIN ATTACHMENT LINKS						
MATERIAL			NAM	E	DATE	SIZE	DWG	. NO.		REV	
STEEL FINISH DEBURRED, OILED		CHECKED	NL		10/15/19			~ 1101	$\mathcal{O}\mathcal{E}$	1	
		ENG APPR.				A		m-4181_	_ZO		
		MFG APPR.									
DO NOT SCALE DRAWING		Q.A.				SCALE: 3:1		WEIGHT:	SHEE	Sheet 1 of 1	
3			2					1			